SECURITY INFORMATION (2-22190 400453 c. 18A AUTH: OG. ARDC Initials M. M. Lauren (WE-48) Affects of A.W. Date 9 September 1952

EFFECT OF SUPERWEAPONS

UPON THE

CLIMATE OF THE WORLD

A PRELIMINARY STUDY

Unclassified

TSM (Sig. orizing change, title Demon Aut


6 In Sandwal, T3 M, JJ-6, 5-13-94 (Sig. of second reviewer, elle, organization, deles) Air Force concurrence contained in BY munis from Col. J.C. Entler to M. Paubratz,

(This document convists of 19 pages Gupy No. 2 cl 25 Cupies 1 Series R 3 May 94

5004809

BY: N. M. Lulejian, Major, USAF Directorate of Nuclear Applications Hq Air Research & Development Command Baltimore, Maryland

TELETTY INCOMATION-



SECRET

C2 - 22190

TABLE OF CONTENTS

1110

- I. General
- II. Purpose
- III. Validity of Volcanic Climate Theory
 - IV. Effect of Superweapons Upon the Climate of the World
 - A. Crater Size Produced by Superweapons
 - B. Percent of Crater Material Present in the Atomic Cloud
 - (1) Percent of Material Deposited on Lip or Returned to Crater
 - (2) Particle Size Distribution in the Throw-out
 - (3) Estimates of Particle Concentration in the Atomic Cloud from Superveapons Exploded on the Surface or Underground
 - V. Summary and Conclusions
- VI. Recommendations
- VII. Tables

15004810

VIII. References

Energy Act 19

02-22190

SEGRET-

I. <u>GENERAL</u>:

From a study of the reddish-brown corona observed around the sun for two or three years after the volcanic eruptions of Krakatoa in 1883, Mont Pelee' and Santa Maria in 1902, and Katmai in 1912, astronomers observed a significant reduction in the solar radiation. Humphreys (1) calculated that if 1.734 x 1024 particles of 1.85 micron diameter are distributed throughout the isothermal region of the atmosphere, there would be a 10 to 20% reduction in the solar radiation, and that if this is continued over a period of time, it would reduce the surface temperature of the earth by several degrees, thus producing a general cooling of the earth's climate. It was calculated that if major volcanic eruptions occur once every year, or even once every two years over a period of time, the snow line may be depressed significantly and produce a moderate ice age.

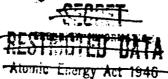
II. PURPOSE:

A. Investigate validity of Volcanic Climate Theory.

B. Determine whether Superweapons can effect the climate of the world.

III. VALIDITY OF VOLCANIC CLIMATE THEORY :

There are many theories which try to explain climatic changes of the world. Some of these will be mentioned in brief in order to explain why the volcanic theory of climate is preferred. First, there is the Carbon Dioxide Theory which states that climate changes according to the amount of carbon dioxide in the atmosphere. It is true that CO2 absorbs more terrestrial than solar radiation, but absorption is very selective and if the amount of CO₂ in the atmosphere be doubled or halved, there would be only a slight alteration in the surface temperature (approximately one degree Centigrade). Second, we have the Topographic Theory of climates preferred by some geologists who say that long-range climatic fluctuations are due to geological revolutions that altered the topography of the earth. Dr. Harry wexler (2.2a) of the U. S. Weather Bureau, in a recent article, points out that the main objection to this idea is that there have been large climatic changes during the last few thousand years in regions of the earth where the topography has been stable. Third, there are those who believe that climatic changes may be due to fluctuations in the sun's energy output, but as Wexler points out the observed energy output of the sun has never varied by the required amount of 10 or 20%. The Volcanic Theory of climate states that the low temperature required for glaciation found in the ice ages was caused by the absorption of solar radiation by volcanic dust distributed uniformly at high levels in the atmosphere. As early as 1784, Benjamin Franklin mentioned the presence of volcanic dust in the atmosphere and related it to the cold winter of 1783-1784. The Sarasins of Switzerland suggested that low temperatures were due to absorption of solar radiation by volcanic dust. Humphreys showed that fine dust particles at high levels shut out solar radiation effectively by diffuse reflection, but that this dust does not hold in as well the longer heat waves radiated back from the ground, thus



5004811

. }

creating a net loss of radiation. This phenomena is of sufficient importance to warrant a closer study. Three quarters of solar radiation has wave lengths less than 1 micron, and at point of maximum intensity the wave length is less ian 0.5 micron. Terrestrial radiation has a wave length of approximately 12 macrons at its point of maximum intensity. The cube of solar wave length is small compared to the volume occupied by a volcanic dust particle which has a diameter of 1.85 micron, but the cube of terrestrial wave length is large compared to the same dust particle. Then, as Lord Rayleign has shown, solar radiation will be diffusely reflected by the volcanic dust, but terrestrial radiation will be randomly scattered. The following relations apply:

 $I_x = Ie^{-2npr^2x}$

(for reflection)......Eqn 1

 $E_y = E e^{-11 p^3 n y v^2 / a^4}$

(for scatter).....Eqn 2

C2 - 22190

Where x and y are distances of uniformly dusty regions. I and E are initial intensities of solar and terrestrial radiation respectively.

 I_x and E_y are intensities after radiation has passed through a uniformly dusty region.

- n _ number of particles in the dusty layer
- r = radius of particles

V = volume of a single particle


a = wave length

p = 3.1416

From Equations one and two we get

$$y/x = 2 a^4 r^2/11 p^2 V^2 = 30$$
 approximately

This means that a layer of volcanic dust of 1.85 micron diameter in the atmosphere is thirty fold more effective in shutting solar radiation out than it is in keeping terrestrial radiation in. This is in reality an inverse Greenhouse effect which would ultimately lower the equilibrium temperature of the surface of the earth if the dusty layer is maintained aloft indefinitely. Particles with diameters in the order of one half of sun's wave length or less shut out the solar radiation very much more effectively. This is because in the case of particles with such small diameters (0.2 micron or less) both solar and terrestrial radiation is



STATES

randomly scattered and as Lord Rayleigh has shown, such scatter is proportional to the inverse fourth power of the wave length of radiation concerned (see Equation 2). Theoretically this would shut out the solar radiation approximately 332,000, times as effectively as it would shut out terrestrial radiation, since $12^{4}/0.54 = 3.32 \times 10^{5}$. The usefulness of this factor will be discussed in other parts of this report. Wexler is of the opinion that Humphreys' Volcanic Climate Theory is the correct one because of the striking fact that since 1912 no major volcanic explosion has occurred in the Northern Hemisphere and during this period the winters have been warmer. No other theory of climate can explain this marked warming, and since this trend marched on through three full sunspot cycles, the warming cannot be attributed to changes in the sun. Wexler also points out that volcanic dust particles may reduce the "sunfall" by acting as nuclei for the formation of ice clouds. This hypothesis is based upon the recent discovery that dust particles can act as nuclei to form ice crystals in subfreezing air saturated with water vapor. Astronomers measured a maximum reduction of 20% in the radiation of the sun due to the Katmai volcanic eruption in 1912. From a study of the reddish-brown corona around the sun the diameter of the dust particles was calculated to be 1.85 micron and the total number of particles was calculated to be 1.734×10^{24} . If it is assumed that all these particles are apherical and their density is 3 gm/cm³ then total weight of these particles required aloft is 1.7×10^{13} gm. It should be noted that if the particles are 1.85 micron in diameter it would take approximately two years (1.8 years) for such particles to reach the ground from 100,000 ft. This is based upon Stokes' Law as altered by the Cunningham correction factor. According to the latest estimates, clouds from megaton yield weapons are expected to reach heights of from 70,000 to 150,000 ft. with some people speculating on the possibility of venting the atmosphere if hundreds of megatons of yield are obtained. If the average particle size is 0.25 micron then Stokes! Law does not apply since this dust would not settle out even in one century, but dust of such small size will be subjected to Brownian motion and of course to atmospheric turbulence. It may be assumed therefore that any dust of 0.2 micron diameter in the isothermal region of the atmosphere will probably remain there except as effected by atmospheric circulation.

IV. EFFECT OF SUPERWEAPONS UPON THE CLIMATE OF THE WORLD:

If a simple comparison is made between the amount of material ejected from the major volcances and that from atomic bombs (even of megaton yields) it is at oncewident that volcances eject far more material into the atmosphere. Although no accurate figures exist it has been variously estimated that 13 cubic miles disappeared during Krakatca, and from 1 to 5 cubic miles of material was ejected from Katmai volcano in 1912. Some of these volcances lasted over a period of days or weeks with variations in the intensity of explosions. There is no doubt that large volcances eject much more total mass into the atmosphere as compared to any man made explosion. However, it may be that volcances are not efficient in this matter, in that they waste a very large amount of their total output in the lower layers of the atmosphere. It should be noted that to produce major effects on climate the volcano must throw high into the atmosphere (100,000 ft.) fine material (average diameter of 2 microns or less) that will start for long periods of time.

5004813

Atomic Story Act 1946

3 -SECURITY - INFORMATION

A. Crater Size Produced by Superweapons

In order to make a start in evaluating whether superweapons can effect the clamate, an estimate must be made of the amount of material they eject by studying the crater size. Preliminary Report of Operation Jangle (2) gives the apparent crater volume of the underground shot as 57,000 cubic yards and that for the surface shot as 2140 cubic yards. Engineering Research Associates (9) reported that the ratio of true crater depth to apparent crater depth is 1.282 for underground and 1.715 for surface when 320,000 lbs. of TNT was exploded on the surface or 35 ft. underground at Dugway Proving Ground. This indicates that the true crater volumes for the Jangle underground and surface shots should be approximately 73,000 and 3670 cubic yards respectively.

B. Percent of Crater Material Present in the Atomic Cloud

At the present time there is no adequate method of calculating the amount of dust that will be sucked up into the cloud when superweapons are exploded on the surface or underground. However, an attempt will be made to evaluate the order of magnitude of the material sucked up in an atomic cloud in order to determine whether there is a possibility of superweapons affecting the climate of the world.

(1) Percent of Material Deposited on Lip or Returned to Crater

It was thought that some information could be obtained by noting _______e amount of material returned to the crater and that deposited on the lip. 57% of the true crater volume was returned to the lip or crater in the underground Jangle Shot while the amount returned during Jangle Surface shot was 50%. An attempt was made to determine the total amount of fall-out beyond the lip of the crater, but the fall-out was found to be assymetric and the information available (5) was inadequate. It should be noted that when an attempt was made to calculate the amount of material thrown out during HE tests at Dugway (8) by subtracting from the true crater volume the volume of material that fell back into the crater and onto the lip, the volume came out negative even when allowance was made for density differences. This is apparently due to the fact that the lip consists of both fall-out and push-out material. In view of the unknown value of the push-out material, this approach to the problem was abandoned.

(2) Particle Size Distribution in the Throw-out

Soil Analysis of Jangle area at Nevada Proving Grounds (5) shows that approximately 5 to 10% of the soil has diameters of 2 microns or less. However when the soil was elutriated (8a) and collected on molecular filters, it was shown that 76% of the particles were 2 microns in diameter or less (see Table I for more detailed analysis of Particle Size Distribution). A study of the Particle Size in the cloud from TNT explosions at Dugway Proving Ground shows that 97% of Particles are less than 2 microns, 94% are less than -1 microns approximately 25% are less than 0.2 microns. Bouton

FOR MOTOR 5004814 Horne Energy Act 1946

4

(10) studied the dust at Frenchman's Flats, a dry lake at Newada Proving Grounds. This dust was that generated by thermal radiation prior to the arrival of the shock wave from Tumbler/Able shot. Bouton reports that the particle size distribution at NPG is similar to that reported for Dugway Proving Grounds. Vincent Salmon (4) predicted in November 1951 that the throw-out from Jangle underground would be 30,000 tons of which 2000 tons would be below 1 micron diameter based on a laboratory analysis. This indicates that 6.5 percent by weight of the throw-out would be 1 micron or less in diameter. It is assumed that if 1.7 X 10²⁴ particles of approximately 2 micron diameter are distributed in the atmosphere, the solar radiation will be reduced 10 to 20 per cent. If this is true, then from Rayleigh's relation it follows that only 1/330,000 of 1.7 X 10²⁴ particles of 0.3 micron diameter are required to reduce solar radiation by the same amount (See equations 1 and 2).

> (3) Estimates of Particle Concentration in the Atomic Cloud from Superweapons Exploded on the Surface or Underground

At the present time there is practically no information on the concentration of soil in the atomic cloud from surface and sub-surface shots. However, some information exists on this matter with respect to clouds produced by TNT explosions at Dugway and NPG. This information is contained in Table II and is obtained from references 8 and 8a. According to Reference 8, if the cloud from 320,000 lbs. of TNT exploded 35 ft. underground at Dugway Proving Ground is assumed to be a cylinder which is 3000 ft. high and 2000 ft. in diameter, then total weight of particulate material in the cloud would be 46,000 lbs. provided the soil density is 3 gm/cm³. This uses a particle concentration of 2300 particles/cm3 air, hence it applies to the stabilized cloud. If we assume that the true crater dimensions are 252 ft. in diameter and 77 ft. in depth, then the true volume of the crater is 1.9 X 10⁶ cubic feet if the crater is a paraboloid. The total contents of the crater would then weigh 3.6 X 108 lbs. Hence approximately 0.013% by wt. of the total crater material is present in the TNT cloud after it is stabilized. Further calculation shows that the particle size in the cloud is assumed to be from 0.6 micron to 0.7 micron if all particles are spherical, and the total number of particles in the cloud comes out to be 6 X 10¹⁸. On the basis of information contained in Tables I and II and using the cube root scaling law and the Jangle cloud data it is possible to obtain an estimate of the number of particles in clouds of superweapons, and the values obtained are given in Tables III and IV. Inspection of Tables III and IV shows that the atomic cloud from a 2 to 3 Negaton Superweapon contains approximately 4 X 1022 soil particles if exploded on the surface and 3×10^{23} particles if exploded underground for particles which are 0.3 micron or less in diameter. However, it would be unrealistic to assume that all of the 0.3 micron particles in the stabilized atomic cloud would reach the isothermal region of the atmosphere. It will be assumed that only 10% of the 0.3 micron particles in the atomic cloud reach the necessary high altitudes.

5 HOLLKM

5004815

c2-22190



This means that 4 X 10^{21} particles of 0.3 micron diameter from the surface and 3 X 10^{22} particles from the underground shot will reach the stratosphere. It has been assumed that 1.5 X 10^{20} particles of 0.3 micron size are required to reduce solar radiation by 10 to 20%. Even if this assumption is in error by a factor of 10 or even by a factor of 100, superweapons of 10 to 100 megatons still hav the capability of reducing solar radiation significantly if exploded on the surface or underground. If superweapons are exploded in the air instead of on the surface or sub-surface, they will have no effect on the climate of the world as far as the dust factor is concerned. It is also assumed that the atomic cloud will rise up to heights of 70,000 to 100,000 ft. m.s.l.

V. SUMMARY AND CONCLUSIONS:


A. It is assumed that if approximately 2×10^{24} to 2×10^{26} volcanic ash particles of 2 micron diameter are distributed in the isothermal region of the atmosphere, solar radiation will be reduced by 10 to 20%. If the atmosphere is filled with such an amount of volcanic ash once every year or even once every two years over a long period of time, the surface temperature of the earth may be reduced by several degrees resulting in a general cooling of the hemisphere.

B. It is calculated that if superweapons of 10 to 100 megaton energy yield are exploded on the surface or underground in dry clay or sandy type of soil, a sufficient amount of 0.3 micron soil particles will be ejected into the isothermal region of the atmosphere to reduce the solar radiation by approximately 10 or 20%. If such superweapons are exploded once every six month over a period of time, it may be possible to reduce the surface temperature sufficiently to depress the snow line and to increase the general cloudiness. Thus it may be possible that a general cooling of the climate of the Northern Hemisphere is within the reach of man.

C. Since it is not possible at the present time to compare the soil of Eniwetok with that at Nevada Proving Ground or at Dugway, no statements can be made concerning the effect of superweapons exploded on the surface in the Pacific Islands.

D. If it is at all possible to lower the surface temperature of the earth, thus bringing on a general cooling, this effect probably cannot be confined to any one region or country.

E. It will be difficult to evaluate experimentally the amount of dust thrown out into the stratosphere from superweapons exploded on the surface or underground. This is because sample collecting methods at heights of 100,000 ft. have not yet been developed, and also because of the low order of collection efficiency for particles which have diameters less than one micron. However, it may be possible to make some indirect measurements. For instance, a change in sky brightness or a reduction in the solar radiation may be anticipated.



VI. RECOMMENDATIONS:

A. Every attempt should be made to determine the particle concentration in the atomic cloud produced by the Mike Shot of IVY in order to determine the validity of the calculations contained in Table III of this preliminary report. Program 5.4b of IVY may shed some light in this matter.

B. Experts in the field of atmospheric radiation should be asked to check Humphreys' calculations concerning the number of particles of 2 micron diameter required to reduce solar radiation by 10 to 20%. Humphreys calculated that approximately 2 X 10^{24} particles are required. In the present study, it has been assumed that the correct figure is between 2 X 10^{24} to 2 X 10^{26} particles. It is recommended that this range of values be checked.

C. Experiments should be made with scaled values of TNT. Such TNT explosions should be made on different types of soil and the particle size distribution, particle concentration and total number of particles in the cloud from TNT explosions should be determined. Such data should then be scaled to atomic explosions to determine the accuracy of calculations contained in Tables III and IV of this preliminary report.

D. In the event that it is possible to reduce the surface temperature, an attempt should be made to evaluate the effect of such a decrease in temperature upon the countries located in the more northerly latitudes as compared to those countries in the middle latitudes or in the tropics.


E. Different types of soil should be sent to V. Schaeffer or other experts in the field of nucleating agents to determine the relative nucleating properties of the dust that will be ejected aloft by superweapons. This recommendation is based on Dr. Wexler's statements concerning the nucleating properties of volcanic ash (see references 2 and 2a).

F. An attempt should be made to determine the circulation pattern in the level of from 70,000 ft. to 100,000 ft. m.s.l. during November in the latitude of Eniwetok. Once this circulation pattern is established, action should be taken to determine whether there are any visible evidences of dust aloft from the superweapon that will be exploded at IVY, provided the superweapon at IVY is to be detonated either on the surface or at a height not over 50 ft. from the ground.

7

l Incl. Distribution List

٩.



.

818h005 . .

TABLE I SECURITY 1101

.

:

PERCENTAGE OF TOTAL PARTICLES IN EACH SIZE PANGE

PARTICLE DIAMETER IN MICRONS		ERSED SOIL		PERSED	CLOUDS FROM TNT EXPLOSIONS										
					1.0	SCALE		SCALE	0.2 9	SCALE		0.2 S	CALE		
	И . F .	IMP.	M.F.	IMP.	<u>M.F.</u>	IMP.	M.F.	IMP.	<u>M.F.</u>	IMP.	SURF. M.F.	IMP.	M.F.	RGROUND	
/ 0.05		1.4%	-	1.1%		20.1%	-	8.6%	-	15.3%				0	
0.05-0.1	-	12.6	-	10.3	-	22.5	-	30.7	-	29.5	-		_	6.3	
0.1-0.2		14	-	11.5	_	17.8	_	20.4	_	12.9	-	-	_	19.1	
0.2-0.3	-	17.5	-	18.4	_	10.1	-	15	-	14.2	-	-	_	30.2	
0.3-0.4		10.5	-	16.1	-	5.9	-	6.5	-	10.2	-	-	-	12.7	
0.4-0.5	-	8.3		11.5		5.9	-	3.5	-	5.1	-	-	-	7.9	
	-								G *		-	-	. –		
0.5-0.6	•	- 	-	11.5	-	3.6	-	4.3	-	3.4	-		-		
0.5-1.0	-	27.3	-	-	-	- 2 6		2.2			-	-		15.8	
0.6-0.7	-	-		3.4	- -	3.6	-		-	4.7	-		-	-	
(0.77		-	-	-	78%	-	60	-	79	-	-	-	-	-	
0.7-0.8	-		-	8.0	-	2.4	-	3.0	-	1.0		-	-	-	
0.8-0.9	-	-	-	0	-	2.4	-	2.2	-	0.7	-	-	- do		
$\begin{pmatrix} 1 \\ 2 \\ 3 \\ 3 \\ 3 \\ 3 \\ 3 \\ 3 \\ 3 \\ 3 \\ 3$	60	-		-		-	-	-		-	93	-	83		
0.9-1.0	-		-	2.3	-	1.8	-	1.3	-	. 0.7	-	-	-	-	
0.77-1.54	-	-	-	-	15	•••	28	-	13	-	-	-	-	-	
1 - 2	16	7.6	-	3.4		4.8	-	2.6	-	1.7	3	-	13	7.9	
1.54-3.08		-	-	-	5	-	10	-	6	<u></u>	-	-		-	
2 - 3	-	0.8	-	1.1	-	0	÷	1.7	-	0			-	0	
3 - 4		+	-		-	0	-	0	-	0	-	-	-	-	
2 - 4	14			-	-		-	-		-	3	-	- 4		
3.08-6.16		-	-	-	1.5	-	1.5		1.5	-	-		-	-	
4 - 8	7	0	-	-	-			-	-		3	÷	0	-	
6.16-9.24	-	-	-	-	0.3	-	0.5	-	0.5	-	-		-	-	
8 - 12	2	0		-	-	-	-	-	-	-	0.5	-	0		
9.24-12.32		-	-	-	0.2	-	0	-	0	-	-	-	-	-	
12 - 20	1	0	-	-	-					-	0.5	-	0		
M.F. = Molec IMP. = Impac 1.0 Scale is 0.5 Scale is 0.2 Scale is	ctors 5 320, 5 40,0	000 lba 00 lba	. TNI		17 ft.	underg	round		-REGURT	TT INFORMAT	- DATA	P c2	2-22190		

CEODET-
SEDURITY INFORMATION

TABLE II

•

2

PARTICLE CONCENTRATION IN PARTICLES/CM³ OF AIR FOR DIAMETERS GREATER THAN 0.3 MICRON

PASS NUMBER	DUGWAY 1.0 SCALE	UNDERGROUND	SHOTS 0.2 SCALE	N P O SURFACE O,2 SCALE	SHOTS SUBSURFACE 0.2 SCALE
1	23000	6700		5667	
2	4700	2300		1428	urified a
3	1700	2000		113	6992
4	45 00	790			2916
5	3300	860		20*	2032
6	• 1100	74 Ó			1568
7	20	20			20*

*Blank

First pass was made at approximately two minutes after zero time, and each succeeding pass at intervals of two minutes.

- SEOURITY INFORMATION

Atomic Energy Act 1946

(1019)

TABLE III

Atomic Cloud Parameters for Superweapons Exploded on the Surface of Dry Clay or Sandy Type of Soil, Based on Cube Root Scaling Law Using Jangle Surface Data:

JANGLE SURFACE DATA	ATA CALCULATED FOR SUPERS (PLODED ON THE SURFACE	NEAPONS
5500 Particles/cm ³	10,000 Particles/cm ³	Particle Density in cloud for particles greater than 0.3 micron diameter
12,800 Particles/cm ³	23,000 Particles/cm ³	Particle Density in cloud for some particles with diameters greater than 0.3 micron
7146 ft.	90,000 ft.	Height cloud top
2593 ft.	32,700 ft.	Height top stem
780 ft.	10,000	width stem
1710 ft	21,500	Radius cloud mushroom
3×10^{10} cu. ft.	6×10^{13} cu. ft.	Total volume of cloud
1.3 x 10 ⁹ cu. ft.	3×10^{12} cu. ft.	Volume stem
2.75×10^{10} cu. ft.	5.7×10^{13} cu. ft.	Volume mushroom
8.5 x 10 ¹⁸ Particles	1.7 x 10^{22} Particles	Total number of particles greater than 0.3 micron
2 x 10 ¹⁹ Particles	4 x 10 ²² Particles	Total number of Particles less than 0.3 micron

-Atomic £

5004820

4




TABLE IV

Atomic Cloud Parameters for Superweapons Exploded Underground in Dry Clay or Sandy Type of Soil, Based on Cube Root Scaling Law Using Underground Data:

JANGLE UNDERGROUND	DATA CALCULATED FOR SUPER EXPLODED UNDERGROUND	WEAPONS
23,000 Particles/cm ³	30,000 Particles/cm ³	Particle Density in Cloud for particles greater than 0.3 micron diameter
57,000 Particles/cm ³	70,000 Particles/cm ³	Particle density in cloud for particles greater than 0.3 micron diameter
1.2	2.4×10^3	Yield in Kilotons
5000 ft.	60,000 ft.	Height cloud top
8 x 10 ¹⁰ cu. ft.	1.6×10^{14} cu. ft.	Total volume of cloud
5.3 x 10 ¹⁹ Particles	1.3 x 10 ²³ Particles	Total number of particles greater than 0.3 micron
1.3 x 10 ²⁰ Particles	3×10^{23} Particles	Total number of particles less than 0.3 micron

Atomic Energy Act 1948

C2-22190

500482I

÷

1.

REFERENCES:



- 1. "Physics of the Air" by W. J. Humphreys, 3rd Edition, McGraw Hill, pp 587-600
- 2. Operation Jangle, Preliminary Report, AFSWP (SECRET)
- 3. Volcanoes and World Climate by Harry Wexler in the Scientific American, April 1952, Page 74.
- 3a. On the Effects of Volcanic Dust on Insolation and Weather (I) by Harry Wexler Bull. Amer. Meteorological Soc. 32, 10-15 (Jan 1951)
- 4. Predictions for Underground Test, by V. Salmon (27 Nov 1951), Operation Jangle, Project 1.9-3 (SECRET)
- Analysis of Test Site and Fall-out Material, by L. T. Alexander et al, U. S. Department of Agriculture, Operation Jangle, Project 2.8 Preliminary Report 'SECRET)
- 6. Radiological Danger from A-Bomb Cloud, by S. T. Cohen of Rand Corp. (10 May 1950) (SECRET)
- 7. Prediction of Missile Phenomena, by V. Salmon (30 March 1951) (SECRET Restricted) Stanford Research Institute Project 317.
- 8. Composition of clouds formed by TNT Explosions in Dry Clay, Stanford Research Institute Tech Report #2, (March to June 1951) (SECRET)
- 8a. Composition of Clouds Formed by TNT Explosions in Dry Clay, Stanford Research Institute Tech Report #3, (Sept. 1951) (SECRET)
- 9. Instrumentation for Underground Explosion Test Program, Interim Report #1, Dry Clay, by Engineering Research Associates, Inc., 1 August 1951 (SECRET)
- 10. Preshock Dust Studies, by E. H. Bouton, AFSWP, Operation Tumbler, Project 1.9, Preliminary Report, Annex VII (9 May 1952) (Confidential)
- 11. Predicted Scaling of Radiological Effects to Operational Weapons, Jangle, NPG, Project 2.0 (June 1952) (SECRET)
- 12. Preliminary Estimates of the Affects of Megaton weapons, prepared by Weapons Effects Division, AFSWP (5 May 1952) (SECRET)

-Atomic Energy Act 1946____

C2 - 22190

DISTRIBUTION

LIST

Assistant for Atomic Framew DCS/0	COPY NO.
Assistant for Atomic Energy, DCS/O Hq USAF, Washington, 25, D. C.	2
Director of Intelligence, DCS/O Hq USAF, Attn: Col. Mahon, Wash., D. C.	3
AFOAT-1, DCS/O Hq USAF, Attn: Nr. P. Allan, Wash., D. C.	4
Director of Research & Development, DCS/D Hq USAF, Washington, D. C.	5
Director of Operations, DCS/O Hq USAF, Attn: Operations Analysis, Wash., D. C.	- 6
Commanding General Strategic Air Command Offutt Air Force Base Attn: Operations Analysis Omaha, Nebraska	7
Chief, Air Weather Service Andrews Air Force Base Washington 25, D. C.	8,9
Commanding General Air Force Special Weapons Center Kirtland Air Force Base, Attn: Col. Holzman New Mexico	10,11
Commanding General Wright Air Development Center Wright-Patterson Air Force Base, Ohio	12
Commanding General Air Force Cambridge Research Center 230 Albany Street Attn: Geophysics Research Division Cambridge 39, Massachusetts	13
Commanding General Air Force Cambridge Research Center 230 Albany Street Attn: Atomic Warfare Division Cambridge 39, Massachusetts	14
AFOAT-1, DCS/O Hq USAF, Attn: Dr. Urry, Washington, D. C.	15

5004823

• •

¢

-

ŧ

r

~

(1022

. -

:

DISTRIBUTION LIST (Cont'd)

1 - A.S.

•

١

1

	COPY NO.
Chief, Armed Forces Special Weapons Project Post Office Box 2610 Attn: Dr. Scoville Washington, D. C.	16 , 1 7
Los Alamos Scientific Laboratory Post Office Box 1663 Attn: Lt. Col. C. Spohn, H-Division Los Alamos, New Mexico	18
Los Alamos Scientific Laboratory Post Office Box 1663 Attn: Dr. A. Graves, J-Division Los Alamos, New Mexico	19
Dr. H. Wexler U. S. Weather Bureau 24th & M Sts., N. W. Washington, D. C.	20

2